

Fan Heaters



Introduction





MFH The Bulldog®

Portable Fan Heaters

(<u>x</u>3)





Heavy-Duty Fan Heaters

EXHEAT Industrial's expanded range of fan assisted heaters has grown from The Bulldog - the world's first truly portable hazardous area fan assisted heater - to now include the LFH and XLFH ranges of high(er) duty heaters. These heaters combine efficient design with simple functionality to provide a cost-effective heating solution for larger spaces in Zone 1/2 (IIB+H2) or Zone 21/22 (IIIC) hazardous areas.

By making use of EXHEAT Industrial's patented* space-saving and energy-efficient heater design, The MFH and LFH fan assisted heaters can both deliver a powerful stream of warm air that can be felt several meters away, even in ambient temperatures as low as -40°C. The heaters are additionally certified to BS EN ISO 80079-36:2016 and BS EN ISO 80079-37:2016 standards for constructional safety, and are suitable for use in both onshore and offshore environments.

* Patent No: GB2553303A

Common Features

- The MFH's lightweight casing is moulded from a steel reinforced polymer, while the LFH heaters utilise a heavyduty stainless steel casing for a more rugged heating solution.
- Up to 40kW of thermal power can be directed to heat specific areas within a larger room, or warm a mid-sized room to comfortable operating temperatures.
- Suitable for ambient temperatures from -40°C to +40°C.
- Heaters can (be supplied) come ready to 'plug and play' with the option of fitting a plug, or hard wiring to an isolator unit.
- Can be fitted with other optional accessories to meet your requirements.
- T2, T3 and T4 options available.
- Voltage from 110V to 690V, for 1 or 3 phase supplies.

TYPICAL APPLICATIONS

- Aircraft servicing areas
- Comfort heating
- · Curing or drying paint
- Frost protection
- Offshore containers
- · Oil & gas drilling rigs
- Oil refineries
- Paint stores
- Pipe wrapping, composite repairs
- Production platforms
- Ship applications: deck houses, pump stations, engine rooms
- Spray booths
- Temporary enclosures, habitats for maintenance work

MFH 'The Bulldog' The World's First Truly Portable Fan Heater





- Designed for compactness and portability, with a base weight of only 28kg (excluding optional accessories)
- Portable design units supplied with local isolators are IIB only (H2 available on request, please contact Sales)
- Durable steel reinforced polymer outer casing reduces overall weight, while providing additional EMI shielding
- Can be supplied on a long flying lead to get heat where you need it
- Integrated protection device allows for operation in temperatures as low as -40°C
- Built in thermal protection monitor the heating elements to ensure temperature class is maintained
- · Various ducting options available upon request
- Optional lifting rails available

Certification ATEX

Ex db eb IIB+H2 T3...T4 Gb

Ex tb IIIC T200°C...T135°C Db IP65

CU TR (EAC)

1Ex db eb IIB+H2 T3...T4 Gb X Ex tb IIIC T200°C...T135°C Db X

Dimensions L475 x W470 x H530mm. Base Weight 28kg

Main Materials Casing: PA66 30% glass and steel filled

Impeller: PA66 30% glass and steel filled blades and epoxy coated aluminium hub

Elements: Finned stainless steel tubular elements

Ex d Enclosure: Anodised aluminium **Ex e Enclosure:** Stainless steel

Motor Housing: Epoxy coated aluminium

Mounting Mounting options include: Adjustable feet, Castors or Wall / Ceiling Bracket. Bracketry can be designed

to suit the application

Rating Up to 6kW

Temp Class Available in T3 and T4 temperature classes

Voltage Single-phase: 110V to 277V

Three-phase: 380V to 690V, 50/60Hz

Sample Performance Data	At 50Hz	At 60Hz
Approx Air Velocity at Outlet (m/s)	4.8	5.0
Approx Volumetric Flow Rate (m³/hr)	1050	1260
Fan Speed (min-1)	1380	1460
Motor Rating (kW)	0.09	0.09
Sound Pressure (dBA)	65	68

IECEx

Ex db eb IIB+H2 T3...T4 Gb

Ex tb IIIC T200°C...T135°C Db IP65

LFH

Heavy-Duty Fan Heaters



- Stainless steel outer casing provides supreme protection, even in the harshest working environments
- Temporary design units supplied with local isolators are IIB only (H2 available on request, please contact Sales)
- Higher air flow allows for safe pressurising and heating of habitats for onsite repair works
- · Various ducting options available upon request
- Bespoke protection device allows for operation in temperatures as low as -40°C
- Built in thermal protection monitors the heating elements to ensure temperature class is maintained
- Various mounting options for floors, walls and even ceilings available. Stackable mounting kit options available
- · Suitable for Zone 1/2 (IIB+H2) hazardous areas

Ex db eb h IIB+H2 T2...T4 Gb Ex tb IIIC T300°C...T135°C Db IP65

IECEx

- Range also includes an even more high-powered range, the XLFH
- Can be supplied on a long flying lead to get heat where you need it

Certification ATEX

Ex db eb h IIB+H2 T2...T4 Gb Ex tb IIIC T300°C...T135°C Db IP65

CU TR (EAC)

1Ex db eb IIB+H2 T3...T4 Gb X Ex tb IIIC T200°C...T135°C Db X

Dimensions LFH: L540 x W600 x H600mm. Base Weight 55kg

XLFH: L690 x W720 x H680mm. Base Weight 75kg

Main Materials Casing: Stainless steel

Impeller: PA66 30% glass and steel filled blades and epoxy coated aluminium hub

Elements: Finned stainless steel tubular elements

Ex d Enclosure: Anodised aluminium **Ex e Enclosure:** Stainless steel

Motor Housing: Epoxy coated aluminium

Mounting Floor, wall or ceiling mounting options available as standard. Anti-static castors available

Rating Up to 40kW (depending on model)

Temp Class Available in T2, T3, and T4 temperature classes (depending on model)

Voltage Three-phase: 380V to 690V, 50/60Hz

Model	LFH		XLFH		
Sample Performance Data	At 50Hz	At 60Hz	At 50Hz	At 60Hz	
Approx Air Velocity at Outlet (m/s)	6.0	6.3	7.5	7.9	
Approx Volumetric Flow Rate (m³/hr)	2120	2240	3560	3760	
Fan Speed (min-1)	1380	1460	1380	1460	
Motor Rating (kW)	1.1	1.1	1.1	1.1	
Sound Pressure (dBA)	78	80	83	85	



Product Range - MFH

Model	Kilowatts	Volts	T Class	Max Current (A)	Air ΔT (°C/°F)	
					50Hz	60Hz
MFH-2.5-110	2.5	110	T4	23.3	7 / 13	6 / 11
MFH-3-120	3	120	T4	25.6	8 / 15	7 / 13
MFH-2.75-220	2.75	220	T4	13.1	8 / 14	6 / 12
MFH-3-230	3	230	T4	13.6	8 / 15	7 / 13
MFH-2.75-240	2.75	240	T4	12.1	8 / 14	6 / 12
MFH-3-254	3	254	T4	12.4	8 / 15	7 / 13
MFH-3-277	3	277	T4	11.4	8 / 15	7 / 13
MFH-2.75-380	2.75	380 (3Ph)	T4	4.8	8 / 14	6 / 12
MFH-3-400	3	400 (3Ph)	T4	4.9	8 / 15	7 / 13
MFH-2.75-415	2.75	415 (3Ph)	T4	4.4	8 / 14	6 / 12
MFH-3-440	3	440 (3Ph)	T4	4.6	8 / 15	7 / 13
MFH-3-480	3	480 (3Ph)	T4	4.3	8 / 15	7 / 13
MFH-3.7-600	3.7	600 (3Ph)	T4	4.2	10 / 19	9 / 16
MFH-3.7-690	3.7	690 (3Ph)	T4	3.7	10 / 19	9 / 16
MFH-5.5-220	5.5	220	Т3	25.6	16 / 29	13 / 24
MFH-6-230	6	230	Т3	26.7	17 / 31	14 / 26
MFH-5.5-240	5.5	240	Т3	23.5	16 / 29	13 / 24
MFH-6-254	6	254	Т3	24.2	17 / 31	14 / 26
MFH-6-277	6	277	Т3	22.3	17 / 31	14 / 26
MFH-5.5-380	5.5	380 (3Ph)	Т3	9.0	16 / 29	13 / 24
MFH-6-400	6	400 (3Ph)	Т3	9.3	17 / 31	14 / 26
MFH-5.5-415	5.5	415 (3Ph)	Т3	8.3	16 / 29	13 / 24
MFH-6-440	6	440 (3Ph)	Т3	8.5	17 / 31	14 / 26
MFH-6-480	6	480 (3Ph)	Т3	7.8	17 / 31	14 / 26
MFH-6-600	6	600 (3Ph)	Т3	6.4	17 / 31	14 / 26
MFH-6-690	6	690 (3Ph)	Т3	5.6	17 / 31	14 / 26

- All voltage values in "Volts" column have a voltage tolerance of +0/-10%.
- All voltages are Phase 1, unless specified.
- Max currents include motor inrush.
- Air ΔT (Delta T) refers to the air temperature difference at the inlet and outlet. E.g. Tamb: +6°C + DeltaT: 15°C = Tout: +21°C
- · Suggested minimum cable sizing for SWA:
 - 380V-690V (any), 220V-277V (T4): $4mm^2$
 - 110V-120V (T4), 220V-277V (T3): 6mm²
 - 110V-120V (T3): 10mm²
- MFH-SA models with robust, Safe Area designs available.

Product Range - LFH

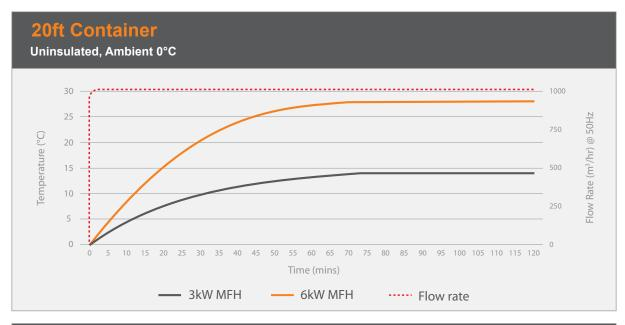
Model	Kilowatts	Volts	T Class	Max Current (A)	Air ΔT (°C/°F)	
					50Hz	60Hz
LFH-9-440-T4	6.5	380	T4	10	19 / 34	15 / 28
LFH-9-440-T4-I (Temporary)	7.5	400	T4	12	22 / 40	18 / 33
	8	415	T4	12	23 / 41	19 / 34
	9	440	T4	13	26 / 47	21 / 39
LFH-15-440-T3	11	380	Т3	18	28 / 50	23 / 41
LFH-15-440-T3-I (Temporary)	12.5	400	Т3	19	32 / 58	26 / 48
	13.5	415	Т3	20	34 / 61	28 / 50
	15	440	Т3	21	38 / 68	31 / 56
LFH-7.5-230-T4	7.5	230 (3Ph)	T4	12	22 / 40	18 / 33
LFH-9-690-T4	Max 9	Max 690	T4	Based on voltage	Max 26 / 47	Max 21 / 39
LFH-12.5-230-T3	12.5	230 (3Ph)	Т3	33	32 / 58	26 / 48
LFH-15-690-T3	Max 15	Max 690	Т3	Based on voltage	Max 38 / 68	Max 31 / 56
LFH-24-690-T2	24	Max 690	T2	Max 38.0	Upon request	Upon request
LFH-C Advanced Controls	24	Max 690	T2	38	Upon request	Upon request

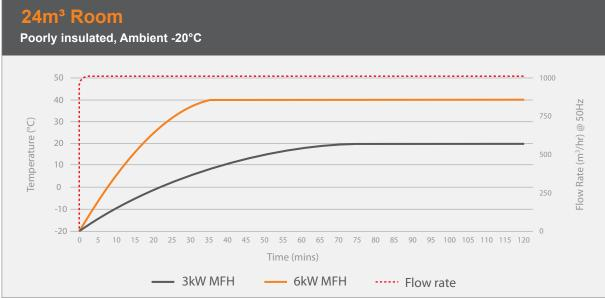
Model	Kilowatts	Volts	T Class	Max Current (A)	Air ΔT	(°C/°F)
					50Hz	60Hz
XLFH-14.5-440-T4	11	380	T4	17	24 / 43	20 / 35
XLFH-14.5-440-T4-I	12	400	T4	18	26 / 47	21 / 39
(Temporary)	13	415	T4	19	29 / 52	24 / 43
	14.5	440	T4	20	32 / 58	26 / 48
XLFH-24-440-T3	18	380	Т3	28	34 / 61	28 / 50
XLFH-24-440-T3-I (Temporary)	20	400	Т3	30	38 / 68	31 / 56
	21.5	415	Т3	31	41 / 74	34 / 61
	24	440	Т3	32	46 / 82	38 / 68
XLFH-36-440-T2	26.8	380	T2	TBC	TBC	TBC
XLFH-36-440-T2-I (Temporary)	29.7	400	T2	TBC	TBC	TBC
	32	415	T2	TBC	TBC	TBC
	36	440	T2	TBC	TBC	TBC
XLFH-12-230-T4	12	230 (3Ph)	T4	32	26 / 47	21 / 39
XLFH-14.5-690-T4	Max 14.5	Max 690	T4	Based on voltage	Max 37 / 64	Max 30 / 53
XLFH-20-230-T3	20	230 (3Ph)	Т3	55	38 / 68	31 / 56
XLFH-24-690-T3	Max 24	Max 690	Т3	Based on voltage	Max 46 / 82	Max 38 / 68
XLFH-40-690-T2	40	Max 690	T2	Max 63.0	TBC	TBC
XLFH-C Advanced Controls	40	Max 690	TBC	63	TBC	TBC

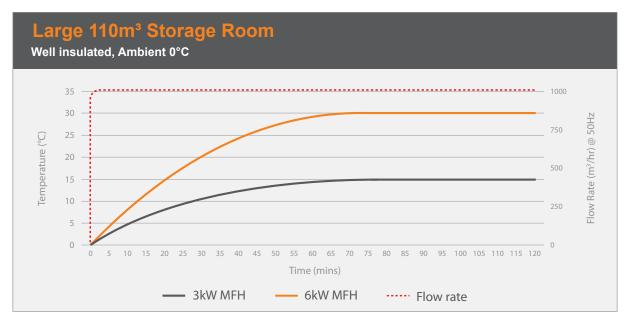
- Max currents include motor inrush.
- Air ΔT values measured at outlet.
- LFH/XLFH also available in 480V, 600V and 690V options (upon request).
- LFH/XLFH "Temporary Design" heaters are supplied with local isolator, anti-static castors and dual lifting rails.



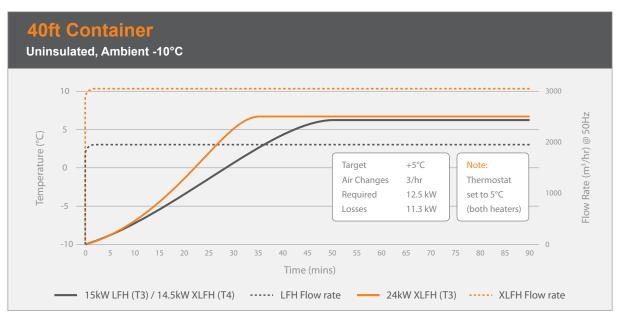
Performance Simulation - MFH

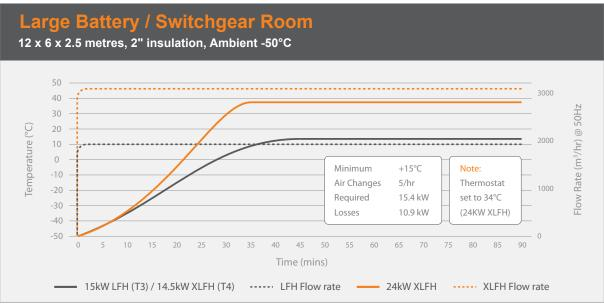


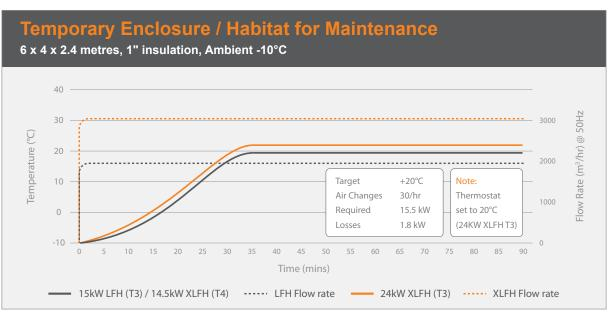




Performance Simulation - LFH







Features - Approval



Approvals

When BS EN 13463 was withdrawn in 2016, the BS EN ISO 80079 series of standard published two new stndards, BS EN ISO 80079-36 and BS EN ISO 80079-37 to cover protection of non-electrical equipment for use in potentially explosive atmospheres by way of constructional safety.



Products protected by constructional safety, control of an ignition source and liquid immersion have their ATEX markings suffixed by the letters 'c', 'b' and 'k' respectively. The new standards have compressed these three concepts into a single protection and allow the new Ex h marking to be used.

By including a fan in the design, the ATEX requirements in BS EN 14986:2017 were triggered, which calls on the requirement for constructional safety markings. The MFH and LFH fan heater ranges are marked with the Ex h markings, and have undergone additional testing over and above the standard electrical and mechanical requirements of the BS EN IEC 60079 range of standards in order to confirm compliance. Both fan heater model ranges are also certified to CU TR standard.



Features - Heating Elements



Heating Elements

The MFH/LFH make use of EXHEAT Industrial's patented element array design to offer a more consistent and energy-efficient heating solution for our customers.

Each tubular element is constructed using a premium nickel-chrome resistance wire, compacted in high purity magnesium-oxide powder and sheathed in environment resistant stainless steel. An array of fins are then soldered in place to improve thermal transfer away from the element sheath, allowing for more powerful elements to be run in the same conditions while maintaining the temperature class.

The curved element formation also allows for a very compact assembly, unlike typical hazardous area fan heaters that generally have a rectangular arrangement.

In comparison with most other conventional "fixed-installation" fan heaters in the market that generate heat using a heat exchanger, EXHEAT Industrial's fan heaters utilise a direct "over-element" technology to ensure consistent temperature output. Below are some reasons why our fan heaters are a better option:

How Does a Conventional Heat Exchanger Work?

A heat exchanger has a large radiator covered in fins that is used to house heat transfer fluid (most commonly a water and glycol mixture), and has a small heater bundle to provide the full duty.

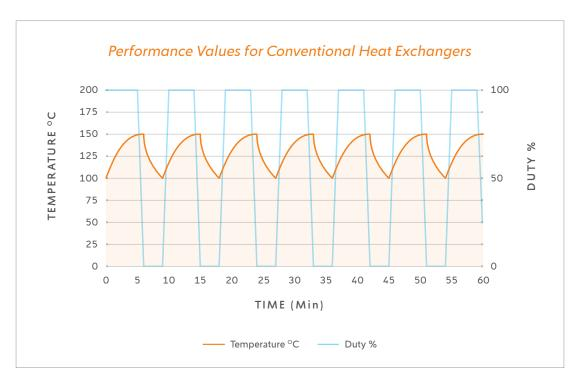
To prevent overheating, a temperature control device is fitted to ensure the heater does not exceed its T-Class. As the temperature increases, the heater de-energises and no longer provides 100% of its duty. Once the fluid in the exchanger cools, the heater will re-engage the elements and begin to increase the temperature again. This method results in a heater that does not run at 100% all of the time and subsequently, a larger heater may need to be specified.

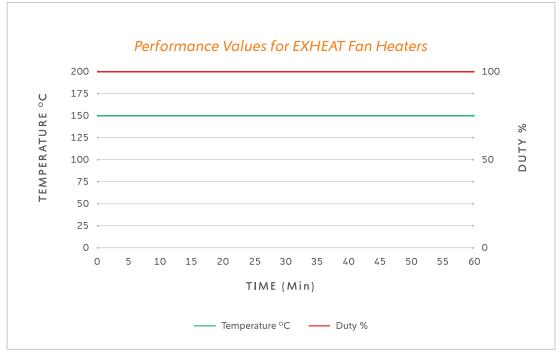


Features - Heating Elements

How Are EXHEAT Industrial's Fan Heaters Better Than a Conventional Heat Exchanger Type Fan Heater?

The MFH/LFH utilise EXHEAT Industrial's patented heating element technology to operate indefinitely at 100% of their installed duty, ensuring that there is no fluctuation in the temperature of the warm air stream (other than the changes with ambient temperature). This means that lower duty heaters can be specified, as the additional "redundancy" of heat exchange does not need to be considered.





Features - Casing, Ducting

Casing

EXHEAT Industrial's fan heaters are designed with casings that have been designed to not only be tough and durable, but to also assist with air flow through the central air tunnel, ensuring that optimal thermal transfer can be achieved.

- MFH: Uses a casing moulded from aliphatic polyamide (PA66) reinforced with glass and steel fibres, making it tough and durable with a reduced overall weight. This composite material also provides additional static charge dispersal and EMI shielding properties for added internal component protection.
- LFH: Utilises stainless steel for its casing, offering a bigger and more rugged heating solution. Temporary design with castors and Stacking (multiple LFH stacked vertically) casing kits are also available for all LFH heaters upon request. Speak to our Sales team for more information.





Ducting

Flexible ducting to direct warm air can be affixed to the MFH and LFH heaters (using a stainless steel mounting bracket available in 7.6m lengths as standard) to get heat where you need it.

Suitable for onshore/offshore use - even in ambient temperatures as low as -40°c.



Features - Enclosures, Over-Temp Protection

Enclosures

The MFH and LFH both comprise two enclosures that allows users to operate it safely:

- Flameproof Ex d Enclosure: Housing sparking electrical components, this enclosure is made from hard anodised aluminium for use in offshore environments. By utilising aluminium for various other, normally heavier components, EXHEAT Industrial has been able to drastically reduce the 'normal' weight that is associated with a fan assisted heater.
- Increased Safety Ex e Enclosure: Made from stainless steel, this enclosure allows for easy access to wiring, and is safe to use in the harshest of working environments - both onshore and offshore.



By directly mounting the enclosures to one another, EXHEAT Industrial ensures that there are no looping wire runs to be caught up in the impeller or heating elements. This provides you with a single neat cabling solution, ensuring safe connections between the protection device, and the wiring of the elements and motor.

Each enclosure can be accessed separately, whether to manually reset the protection device in the Ex d enclosure, or to undertake the routine maintenance within the Ex e.



Over-Temperature Protection

Both fan heater model ranges are fitted with their own customised protection device, which allow them to operate consistently at ambient temperatures as low as -40°C, where normal thermal protection circuits would struggle to run below 0°C.

The heaters are also equipped with an inbuilt RTD sensor. This device constantly monitors the hottest part of the heating element in order to protect the unit from exceeding assigned T-Class temperatures (whether through fault or misuse).

Accessories

	MFH	LFH			
Cable and plug	✓	✓			
Earth leakage protection	✓	✓			
Emergency stop button	✓	✓			
Dual lifting rails	✓	✓			
Indicator lamps	✓	✓			
Isolator	✓	✓			
Thermostat	✓	✓			
Transformer	✓	✓			
Cable junction box		✓			
Ducting					
Flexible ducting, PVC fabric	✓	✓			
Flexible wye-splitter ducting, PVC fabric	✓	√			
Air flow director, stainless steel		✓			
Mounting					
Castor wheels, anti-static	√	√			
Fixed feet, rubber	√	√			
Brackets, wall-mount	√	√			
Stacking kit		√			



Isolator



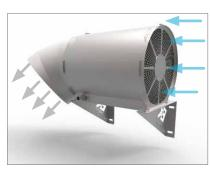
Emergency Stop



Indicating Lamps



Ducting



Air Flow Director



Wall Mounting Brackets



Warranty, Packing & Ordering

Warranty

Our standard warranty is 18 months from date of despatch or 12 months from putting into service, whichever is earlier. Premiums for extended warranty on the motor and heating element parts only are available on request based on a maximum of 36 months from installation.

Please note that the associated Installation and Operating Manual and supporting Hazardous Area Certificates are available to view on our website www.exheat-industrial.com

Packing

18mm pallet box for domestic (within UK) shipments or air/sea worthy packaging for export shipments.

How to Order

Simply quote your model code and information about your specific application and call us on +44 1953 886210 or via email at bulldog@exheat-industrial.com. Alternatively, you can enquire and order directly from our recognised distributor below.

www.exheat-industrial.com

EXHEAT Industrial Ltd

Threxton House, Threxton Road Industrial Estate

watton, Norioik, 1925 6NG, OK Tel: +44 (0)1953 886210 Fax: +44 (0)1953 883853

Email: sales@exheat-industrial.com Web: www.exheat-industrial.com